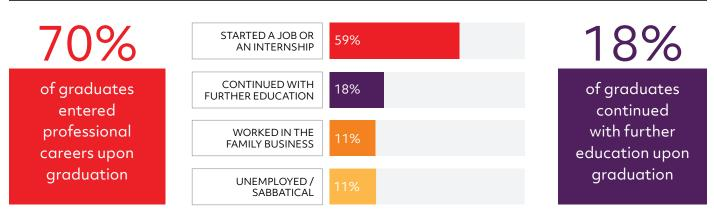
MIB PLACEMENT REPORT 2020



The placement report includes MIB graduates from 2017 to 2020 (survey response rate: 2017: 25.7% - 2018: 19.4% - 2019: 28% - 2020: 53.3%)

OVERALL PLACEMENT OF GRADUATES



GRADUATE PROGRAM SCHOOLS ENTERED

- SWISS FEDERAL INSTITUTE OF TECHNOLOGY EPFL
- SWISS FEDERAL INSTITUTE OF TECHNOLOGY ETH ZURICH
 ROTTERDAM SCHOOL OF MANAGEMENT
- UNIVERSITY OF APPLIED SCIENCES WESTERN SWITZERLAND
- ECOLE AGORA
- POLITECNICO DI MILANO
 UNIVERSITY OF MAINE

TIME TO FIND EMPLOYMENT UPON GRADUATION



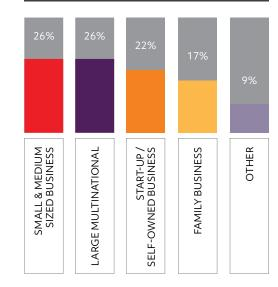




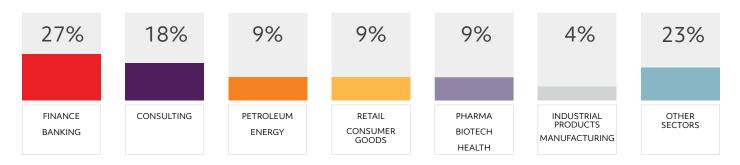


WORK LOCATION

BUSINESS CATEGORY



INDUSTRY OF BUSINESS



ANNUAL GROSS SALARY (AFTER GRADUATION - IN CHF)

27% Below 50'000 14% 5'000 - 100'000 23% 50'000 - 75'000

(BONUS NOT INCLUDED)

CURRENT JOB TITLE

CLIENT SERVICES INTERN
REGIONAL PROCESS EXPERT
FINANCIAL CONTROLLER
INVESTMENT ANALYST
FINANCIAL ANALYST
OPERATION MANAGER
ASSOCIATE RESEARCHER
DIGITAL MARKETING
SUPERVISOR
BUSINESS DEVELOPMENT
MANAGER
MARKETING OFFICER

BUSINESS FUNCTION

28%	17%	11%	11%	11%	11%	5%	5%
FINANCE / ACCOUNTING	CONSULTING	OPERATIONS / LOGISTICS	BUSINESS DEVELOPMENT	GENERAL MANAGEMENT	RESEARCH & DEVELOPMENT	MARKETING	HOUSING / ACCOMMODATION